DI-718B 8B Module Data Logger System



Stand-alone Data Logger
Option Allows Data to be
Saved to Removable SD
Memory

Accepts 8 Fully Isolated DI-8B Plug-In Amplifiers

Sample Rates from 0.0017Hz up to 14,400Hz

DATAQ Instruments' DI-718B Series is a four-product family of instruments designed for general purpose and standalone data logging applications that require signal conditioning. Interface options are USB or Ethernet. DI-718B instruments may also be purchased with or without stand-alone capability. Instruments without this option must remain tethered to a PC's USB or Ethernet port during data acquisition and use the PC's own program and memory to store acquired data. Instruments with the stand-alone data logging option feature a built-in socket that accepts standard Secure Digital (SD) memories to which acquired data may be stored. SD memories are the same commonly available mass storage devices used with digital cameras and MP3

Compact and low cost DI-8B amplifiers may be plugged directly into the DI-718B and are the world's smallest fully functional isolated analog signal conditioners. Each DI-8B module protects, filters, amplifies, and isolates an input signal and provides an advanced signal conditioning solution for nearly any industrial measurement. The compact nature of both the DI-718B and DI-8B modules combine to form the smallest data logger/acquisition instrument in its class. All DI-718B instruments are supplied with dual, removable, 16-position screw terminal connectors to provide access to the built-in DI-8B module backplane. Instruments are housed in a small (13.81D \times 10.48W \times 3.81 centimeters; 57/16D \times $4\frac{1}{8}$ W × $1\frac{1}{2}$ H inches) enclosure consisting of an aluminum base, all-steel wraparound, and aluminum end plates.



DI-718B with 3 DI-8B modules in foreground and four DI-8B modules installed shown with SD memory card.

Features

Make Industrial Measurements Through DI-8B Plug-in Signal Conditioning Modules

Each channel on the DI-718B accommodates one DI-8B module providing a single channel of isolated input protection, amplification, and filtering. DI-8B modules are plugged into a socketed backplane and are secured with a mounting screw. Each channel has 4 corresponding screw terminals for signal connections: channel+, channel-, excitation+, and excitation-. These terminals satisfy all transducer inputs and provide sensor excitation if necessary. Access to the DI-8B modules is through a removable front panel

Stand-alone Data Logger Operation

Use an SD Card to record and store data—up to 2GB. A FIFO memory configuration allows the DI-718B to record continuously using a circular buffer or record-until-full approach. A push button allows manual start/stop control over the recording process. A multi color LED shows instrument status (Record, Standby, Busy, Error).

Wide Range of Throughput Rates

Supports sample throughput rates from 0.0034 Hz up to 4800 Hz when acquiring data with a PC or from 0.0017 Hz (6.1 samples per hour) to up to 14,400 Hz when recording to removable SD memory (stand-alone data loggers).

High Resolution

14-bit resolution analog to digital conversion provides a responsive instrument capable of registering changes as small as one part in 8,192 (±0.012% of the full scale measurement range).

Remote Control Jack

Built-in remote control jack accepts a standard 3.5mm stereo phone plug (included). Provides easy access to remote events (WinDaq Acquisition feature) and stop/start remote recording.

File Protection

When powered down unexpectedly, the DI-718B Stand-alone model retains all acquired data on its memory card.

Includes Software

Be up and running minutes out of the box with WINDAQ Recording and Playback software included free with the purchase of every DI-718B instrument. Record at rates up to 1000 Hz. Purchase an unlock code for higher speeds (up to 4800 throughput to PC). Use WINDAQ Playback software (WWB) to review, measure, compare, and analyze waveform data during or after a recording session.

Configuration Software is included for all stand-alone data loggers allowing a complete data acquisition configuration to be designed and downloaded to the DI-718B from any local or remote PC. Upload software is also provided to allow you to read data stored to SD memory over the DI-718B's Ethernet interface.

DI-718B Front Panel

Removable Screw Terminal Blocks

Connect signal leads to this screw terminal block. Channel +, Channel - , Excitation +, and Excitation - for each channel.


Remote Control Jack

3.5mm stereo phone plug provides access to Remote Events and Remote Start/Stop Recording control feature.

"Mode" LED

indicates instrument

Tri-color LED




Removable Front Panel

Remove these two screws to install your DI-8B modules.

DI-718B Rear Panel



May be powered by the provided AC adaptor, or from any 9-36 VDC source. Consumes 2 watts.



Interface

May be configured with an Ethernet or USB interface.

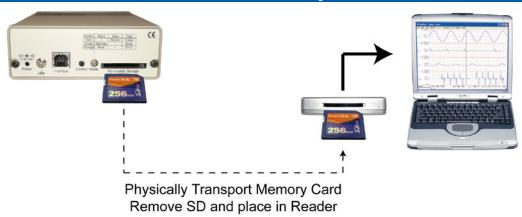
"Control" Push-button

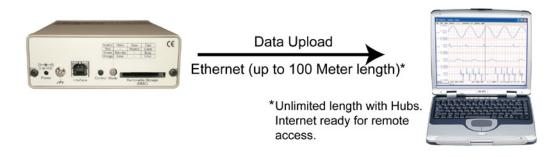
Allows manual start/stop local control over the recording process and instrument configuration.

Removable Storage Slot

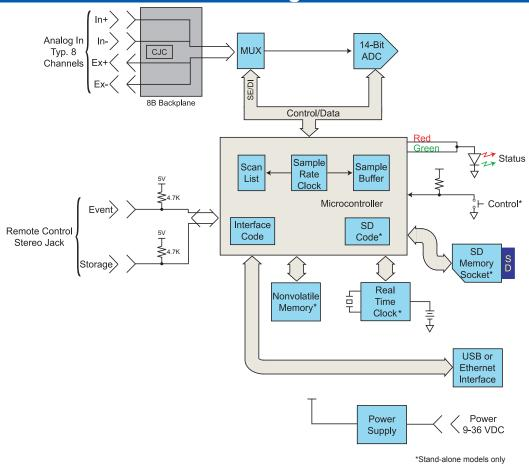
Accommodates standard and readily available multi-media memory cards for mass storage. These are the same memories used by consumer electronic devices like MP3 players and digital cameras. Accepts memory sizes from 16 MB to 2 GB.

Stand-alone Data Transport Methods





Block Diagram




www.datag.com 3 330-668-1444

Deployment Methods for Ethernet Models


Six Deployment Methods

Ethernet Models add a new dimension to Data Acquisition applications allowing data access over a LAN to a PC on the other side of your facility or over the internet to a PC on the other side of the world. For more information view our application note on the internet at: http://www.dataq.com/applicat/articles/data_logger_ethernet02.htm.

Deployment #1 - One PC directly connected to one DI-718B with a crossover cable.



Deployment #2 - One or more PCs, one or more DI-718Bs on a Dedicated Network.



Deployment #3 - One or more PCs, one or more DI-718Bs on a LAN.

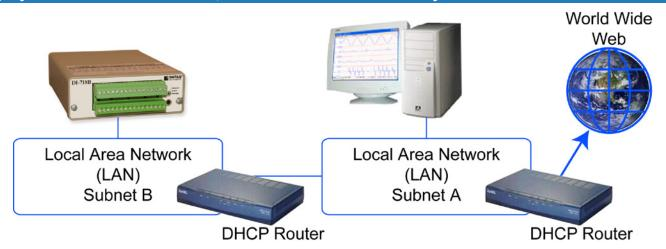


Deployment Methods for Ethernet Models

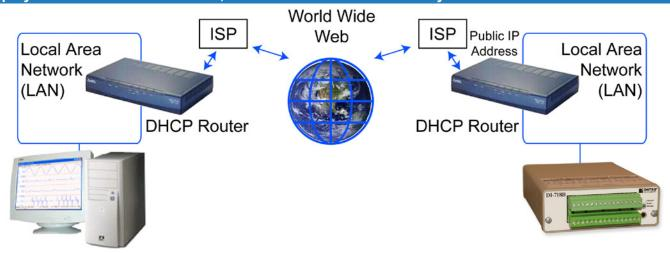
Deployment #4 - One or more PCs, one or more DI-718Bs on a Wireless Network.



Deployment #5 - One or more PCs, one or more DI-718Bs remotely to different LAN subnets.



Deployment #6 - One or more PCs, one or more DI-718Bs remotely over the Internet.



View the Ethernet Resource Page for application notes and demos on Ethernet Data Acquisition with DI-71X products. Go to http://www.dataq.com/applicat/ethernet.htm for more information.

DI-718B Primary Customers

What you can measure

Both low and high-level signal acquisition for industrial monitoring and recording in maintenance and troubleshooting, as well as quality control applications to measure:

- Programmable logic controller (PLC) parameters.
- Voltage measurements in the range of millivolts to 10 volts.
- 4-20 mA process current loops.
- Transducer outputs at either millivolt or high levels for:
 - Force:
 - Temperature;
 - Pressure/vacuum;
 - Torque;
 - RPM/Speed;
 - · Load:
 - Strain;
 - Distance:
 - o Many more.

Where you can measure

Design qualification and maintenance and troubleshooting applications where various mechanical and/or electrical parameters as described above are to be measured. These include such applications as:

- In-vehicle automotive testing.
- Remote wireless radio monitoring for signal strength, power supply voltages, etc.
- Agricultural equipment testing.
- Electromechanical timing and amplitude measurements on presses and mills (paper, steel, tube).

Tethered to a PC...

Use a PC-tethered DI-718B anywhere it can remain connected to a laptop or desktop PC for long or short-term measurements. The USB option requires the PC to be local within 5 meters (15 feet). The Ethernet option allows the PC to be used locally or remotely (up to 100 meters without hubs). Because PC-tethered versions must communicate constantly with the host without latencies, dedicated networks are recommended for PC-tethered Ethernet versions.

...or Stand-alone

DI-718B Stand-alone models can be used in all the same applications as PC-tethered versions, except data may also be stored locally to removable SD memory without a PC. Units with a USB interface upload data to a PC through the removal of the SD memory card to a reader. Remote uploading of stored SD memory data can be achieved using the Ethernet interface from anywhere on a LAN, WAN, or the Internet. Stand-alone features are designed for those who:

- Cannot locate a PC near the instrument for fear of theft or damage.
- Want easy and efficient access to remotely recorded information over their Ethernet LAN without leaving the comfort and security of their office.
- Want to record 24/7/365 as an aid to either process maintenance and troubleshooting, quality control, or design qualification without the added complexity and instability of a dedicated PC running Windows.
- Want remote, Ethernet- accessible data without the time and cost burden required to install a dedicated network.







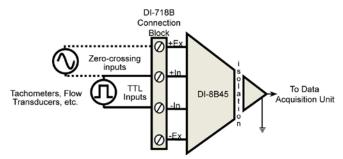


DI-8B Signal Conditioning Module Applications

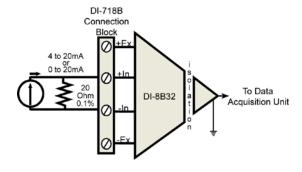
AC or DC Current Shunt:

AC or DC Supply AC or

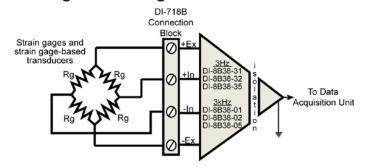
Frequency:



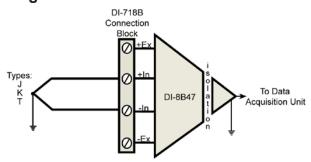
Process Current:



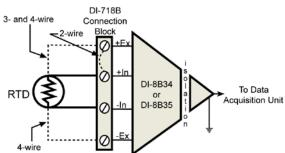
Full-Bridge Strain Gage:



Floating Grounded TC:



RTD:



DI-8B Signal Conditioning Module Selection Guide

Each DI-8B module is a single channel, isolated analog input designed for a specific measurement. The modules filter, isolate, amplify, and convert input signals to a high-level analog signal suitable for A/D conversion. Over 50 modules address the full spectrum of industrial measurements.

Voltage Input Modules (3Hz BW)		
MODEL NO.	Input Range	
DI-8B30-01	±10mV	
DI-8B30-02	±50mV	
DI-8B30-03	±100mV	
DI-8B31-01	±1V	
DI-8B31-02	±5V	
DI-8B31-03	±10V	
DI-8B31-07	±20V	
DI-8B31-09	±40V	
DI-8B31-12	±60V	

Current Input Modules (3Hz BW)

Input Range

4 to 20mA

MODEL NO.

DI-8B32-01

DI-8B32-02	0 to 20mA	
Isolated True RMS Input Modules		
MODEL NO.	Input Range	
DI-8B33-01	0mV to 100mV	
DI-8B33-02	0V to 1V	
DI-8B33-03	0V to 10V	
DI-8B33-04	0V to 150V	
DI-8B33-05	0V to 300V	

Linearized 2- or 3-wire RTD Modules (3Hz BW)		
MODEL NO.	Type	Input Range
DI-8B34-01	100Ω Pt	-100°C to +100°C (-148°F to +212°F)
DI-8B34-02	100Ω Pt	0°C to +100°C (+32°F to +212°F)
DI-8B34-03	100Ω Pt	0°C to +200°C (+32°F to +392°F)
DI-8B34-04	100Ω Pt	0°C to +600°C (+32°F to +1112°F)

Potentiometer Input Modules (3Hz BW)		
MODEL NO.	Input Range	
DI-8B36-01	0 to 100Ω	
DI-8B36-02	0 to 500Ω	
DI-8B36-03	0 to 1kΩ	
DI-8B36-04	0 to 10kΩ	

Strain Gage Input Modules			
MODEL NO.	Type	Bandwidth	Input Range
DI-8B38-01	Full	3kHz	±10mV, 3mV/V 100 to 10k
DI-8B38-02	Full	3kHz	±30mV, 3mV/V 300 to 10k
DI-8B38-05	Full	3kHz	±20mV, 2mV/V 300 to 10k
DI-8B38-31	Full	3Hz	±10mV, 3mV/V 100 to 10k
DI-8B38-32	Full	3Hz	±30mV, 3mV/V 300 to 10k
DI-8B38-35	Full	3Hz	±20mV, 2mV/V 300 to 10k

Key Features

- · Convenient, flexible, mix-and-match approach.
- · Full isolation reduces noise and protects you and your equipment from large, common mode voltages.
- · Small size $1.105" \times 1.65" \times 0.40"$.

Common Specifications

- · 1000V Input-to-Ouput Isolation.
- · 500V Channel-to-Channel Isolation.
- · 240 VAC input protection.
- · 160db common mode rejection.

Linearized 4-wire RTD Modules (1kHz BW)		
MODEL NO.	Туре	Input Range
DI-8B35-01	100Ω Pt	-100°C to +100°C (-148°F to +212°F)
DI-8B35-02	100Ω Pt	0°C to +100°C (+32°F to +212°F)
DI-8B35-03	100Ω Pt	0°C to +200°C (+32°F to +392°F)
DI-8B35-04	100Ω Pt	0°C to +600°C (+32°F to +1112°F)

Voltage Input Modules (1kHz BW)		
MODEL NO.	Input Range	
DI-8B40-01	±10mV	
DI-8B40-02	±50mV	
DI-8B40-03	±100mV	
DI-8B41-01	±1V	
DI-8B41-02	±5V	
DI-8B41-03	±10V	
DI-8B41-07	±20V	
DI-8B41-09	±40V	
DI-8B41-12	±60V	

Current Input Modules (100Hz BW)		
Input Range		
4 to 20mA		
4 to 20mA		

DC LVDT Input Modules (1kHz BW)		
MODEL NO.	Input Range	
DI-8B43-01	-1V to +1V	
DI-8B43-02	-2V to +2V	
DI-8B43-03	-3V to +3V	
DI-8B43-04	-4V to +4V	
DI-8B43-05	-5V to +5V	
DI-8B43-11	-1V to +1V	
DI-8B43-12	-2V to +2V	
DI-8B43-13	-3V to +3V	
DI-8B43-14	-4V to +4V	
DI-8B43-15	-5V to +5V	

Frequency Input Modules (3Hz BW)		
MODEL NO.	Input Range	
DI-8B45-01	0 to 500Hz	
DI-8B45-02	0 to 1kHz	
DI-8B45-03	0 to 3kHz	
DI-8B45-04	0 to 5kHz	
DI-8B45-05	0 to 10kHz	
DI-8B45-06	0 to 25kHz	
DI-8B45-07	0 to 50kHz	
DI-8B45-08	0 to 100kHz	

Linearized Thermocouple Input Modules (3Hz BW)		
MODEL NO.	Туре	Input Range
DI-8B47J-01	J	0°C to +760°C (+32°F to +1400°F)
DI-8B47J-02	J	-100°C to +300°C (-148°F to +572°F)
DI-8B47J-03	J	0°C to +500°C (+32°F to +932°F)
DI-8B47J-12	J	-100°C to +760°C (-148°F to +1400°F)
DI-8B47K-04	K	0°C to +1000°C (+32°F to +1832°F)
DI-8B47K-05	K	0°C to +500°C (+32°F to +932°F)
DI-8B47K-13	K	-100°C to +1350°C (-148°F to +2462°F)
DI-8B47K-14	K	0°C to +1200°C (+32°F to +2192°F)
DI-8B47T-06	Т	-100°C to +400°C (-148°F to +752°F)
DI-8B47T-07	Т	0°C to +200°C (+32°F to +392°F)

Voltage Input Modules (20kHz BW)		
MODEL NO.	Input Range	
DI-8B50-01	±20mV	
DI-8B50-02	±50mV	
DI-8B50-03	±100mV	
DI-8B51-01	±1V	
DI-8B51-02	±5V	
DI-8B51-03	±10V	
DI-8B51-07	±20V	
DI-8B51-09	±40V	
DI-8B51-12	±60V	

DI-718B Specifications

Analog Inputs

Number of Channels: 8 configured for signal conditioned inputs

Channel Configuration: Defined by DI-8B Module Measurement Range: Defined by DI-8B Module

Accuracy: ±0.25% FSR (at 1800 S/s, averaging mode)

Resolution: ± 1 part in 8,192

Input Impedance: Defined by DI-8B Module Input offset voltage: Defined by DI-8B Module

Channel-to-channel crosstalk

rejection: -75db @ 100Ω unbalance

Offset temperature coefficient: 0.25 µV/°C

Digital filtering: Standard: Conditional over-sampling

Stand-alone: None

CJC Error: 1.5°C plus 8B Module

Isolation (via DI-8B Modules)

Input-to-Output: 1000VDC/Peak AC Channel-to-Channel: 500VDC/Peak AC

A/D Characteristics

Type: Successive approximation

Resolution: 14-bit Monotonicity: ±2 LSB Conversion Time: 69.4µs

Scanning Characteristics

Max. throughput sample rate: Standard: 4,800 Hz

Stand-alone: 14,400 Hz*

Min. throughput sample rate: Standard: 0.0034 Hz

Stand-alone: 0.0017 Hz

Max. scan list size: 9 entries Sample buffer size: 2kb

Calibration

Calibration cycle: One year

Calibration method: Calibration Software, provided. *Dependent on SD card used. Low speed SD cards can sample up to 2,000 Hz; High speed cards can sample up to 14,400 Hz. Some high speed cards

cannot sample as high at 14,400 Hz but their capability can only be determined by trial and error (Model 101014-2G has been tested and approved).

Controls (Stand-alone models)

Single push-button: Provides manual control over Record and Standby

Digital I/O

Bits: 2 Inputs (Remote Storage and Remote Events)

Input voltage levels: Min. required "1" 2V; Max allowed "0" 0.8V

Ethernet Interface

Type: 10/100Base-T Connector: RJ-45 Protocol: TCP/IP

Server Type: DHCP or Fixed IP

Removable Memory (Stand-alone models)

Type: Standard SD (not SDHD or SDxC)

Capacity: 16MB to 2GB

Real Time Clock (Stand-alone models)

Type: Date, hour, minute, second

Resolution: 1 second Accuracy: 20 ppm

Transfer Rate to PC

Real Time: up to 4,800 samples per second From Memory Card: up to 3,000 samples per second

General

Panel indicators: Mode LED

Panel Controls: Control push button (Stand-alone models) Panel Slots: Accepts MMC/SD-type flash memory

Input connectors: Two, removable sixteen position terminal blocks

Operating Environment: 0°C to 70°C

Enclosure: Aluminum base with steel wrap-around.

Dimensions: $5^{7}/_{16}$ "D × $4^{1}/_{8}$ "W × $1^{1}/_{2}$ "H (13.81D × 10.48W × 3.81H cm.)

Weight: 14 oz.

USB: 9 to 36 VDC, 2 watts + 8B modules **Power Requirements:**

Ethernet: 9 to 36 VDC, 2.5 watts + 8B modules

Indicators

Stand-alone models: Three-color LED indicating Record, Standby, and

Error conditions

Standard models: Power LED

Ordering Guide			
Description	Order No.	Description	Order No.
DI-718B-U USB Instrument Low cost, portable, USB data logger featuring throughput rates up to 4800 Hz and eight DI-8B Module inputs.	DI-7 18 B- U	DI-718B-E Ethernet Instrument Low cost, portable, Ethernet data logger featuring throughput rates up to 4800 Hz, and eight DI-8B Module inputs.	DI-718B-E
DI-718B-US USB Stand-alone Instrument Low cost, portable, USB data logger featuring throughput rates up to 10,000 Hz, eight DI-8B Module inputs and stand-alone capability.	DI-718B-US	DI-718B-ES Ethernet Stand-alone Instrument Low cost, portable, Ethernet data logger featuring throughput rates up to 10,000 Hz, eight DI-8B Mod- ule inputs and stand-alone capability.	DI-718B-ES
WINDAQ/HS-718B Unlock code for high speed data acquisition to PC (4800Hz throughput).	WinDaq/HS- 718B	SD Card Reader Reads Secure Digital (SD) and MultiMedia Card (MMC) Memories. For use with Stand-alone models.	101014-CR
SD Card Low Speed 2GB SD Card (up to 2 kHz sample rate) High Speed 2GB SD Card (up to 14.4 kHz sample rate)	101014-2GS 101014-2G	Power Connector Power Connector (for customers who want to provide their own power).	100952



DATAQ Instruments, Inc. 241 Springside Drive Akron, Ohio 44333 Phone: 330-668-1444

Fax: 330-666-5434

Data Acquisition Product Links

(click on text to jump to page) Data Acquisition | Data Logger